

HydroHome Trial

A guide to using the app.

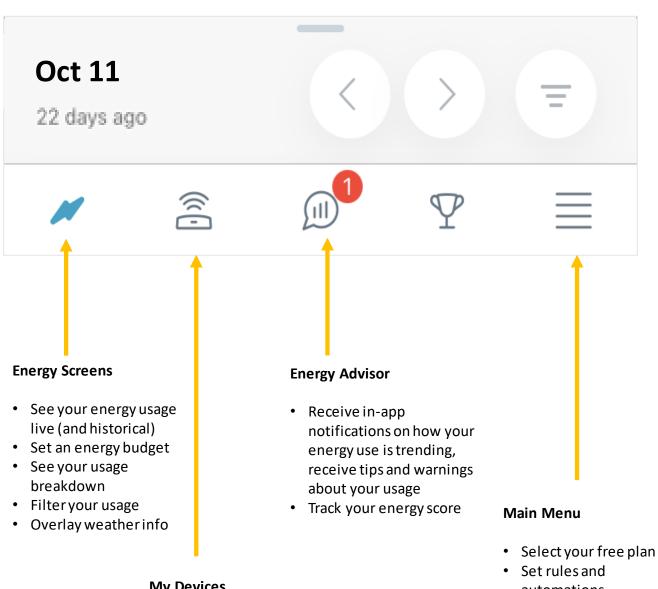
- App navigation
- Energy screen overview
- Understanding your dial

(iOS/Android)



App navigation

At the bottom of most screens of the app you will find the navigation bar. Use these icons to move between sections of the app



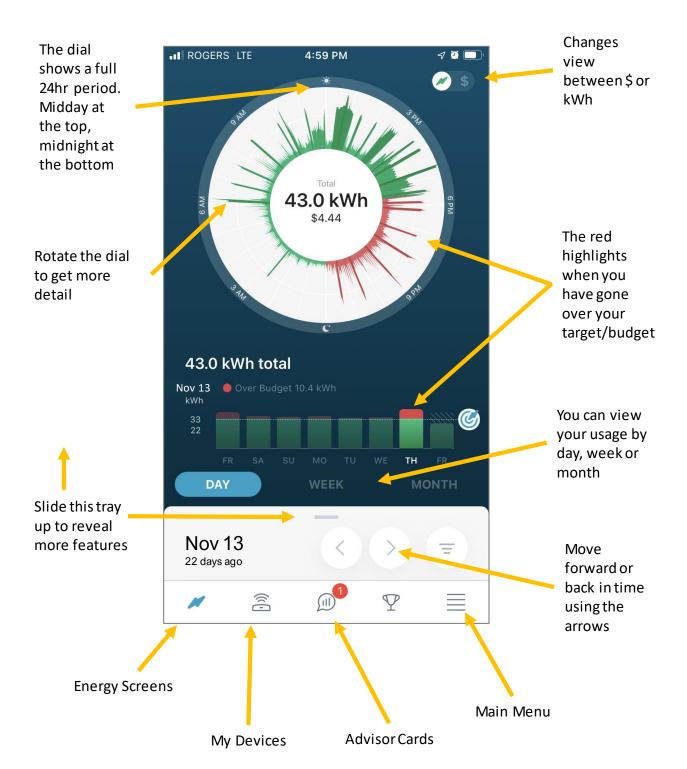
My Devices

- Setup your smart devices
- Control devices
- Set schedules
- Set automations
- Check hub connectivity

- automations
- Shop for compatible smart products
- Browse tips and projects
- Contact support

Energy screen overview

The dial is the main feature page of the app. It shows your energy usage in 2 minute intervals. Your live energy usage shows in the center of the dial (when you are viewing the current day). The bar area below the dial shows your usage by day, week or month.




Understanding your dial

Your dial is like an energy fingerprint for your home.

Getting to know your dial, and what it means will help you manage your energy use. All dials look different as they reflect you own home's energy usage. However, it is possible to spot certain items that you have in your house by looking at the shape of the dial and the time that a peak or pattern occurs.

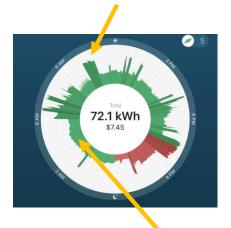
Longer narrow spikes in somewhat regular intervals, can often be hot water tanks cycling on to keep your water hot.



Short spikey patterns are often caused by baseboard heat or other electric heat.



Larger consistent bands of usage could be EV charging, or hot water reheating after you have drained your tank water.



Always-on loads are often most visible late at night



Cooking, can often be identified by the timing.



Larger sustained overnight loads are often heating loads



For more support

Use the In-App support on the main menu page of the app.



